







# Contents

- 3 At the heart of healthcare
- 4 An integrated healthcare approach
- 5 We want to partner with you
- 6 Healthcare Transformation Services
- Why our approach is unique
- 8 The best in Image Guided Therapy
- 10 Philips Volcano
- 11 Echocardiography
- 12 Computed Tomography
- 13 Magnetic Resonance

- 4 Patient Care and Monitoring Solutions
- 16 Philips Ambient Experience
- 17 Clinical Informatics
- 18 Hospital to Home
- 19 Personal Health Programs
- 19 Population Health
- 20 World leading technology
- 21 Count on us as your patients count on you
- 22 Cardiology Portfolio

# At the **heart** of **healthcare**



At Philips, we are dedicated to creating the future of healthcare and saving lives. Our vision is improving people's lives through meaningful innovation. A significant part of this vision includes our approach to cardiovascular health and delivering a better patient pathway and experience.

Cardiovascular health is a vital part of the healthcare landscape. Currently Cardiovascular diseases cause more than a quarter of all deaths in the UK, or around 160,000 deaths each year\*. At Philips we understand that truly holistic cardiovascular care begins with the heart but looks beyond the disease to understand what really matters for all people at the centre of the patient care journey.

Philips strives to deliver innovative solutions to help improve care and pathways and enhance outcomes – improving both patient and care team satisfaction.

Philips has over 100 years of experience at the forefront of medical care. Innovations include the first X-ray tubes made for the professional market in 1918, followed by the introduction of the first digital radiography system in the early 1990s and other innovations such as the first live 3D transoesophageal echocardiography.

The most valuable assets within our organisations are the individuals who work in them. It is our hope that these talented teams can come together to create a healthier future for all. We would love to work with you to help drive excellence in care improving patient outcomes and experiences through personalised treatment.

### **Neil Mesher**

CEO

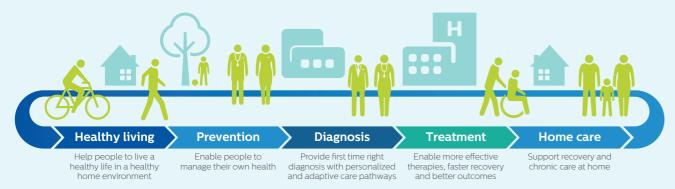
Philips UK&Ireland

2 Cardiology Cardiology

# An integrated healthcare approach


We have a growing and aging world population and are experiencing a dramatic rise of chronic and lifestylerelated diseases, global resource constraints, and a digital revolution. These trends are driving demand and creating opportunities for a new approach to healthcare. We see an opportunity to leverage advanced technology and deep clinical and consumer insights, to deliver integrated difference from home to hospital... and back home solutions that improve people's health and enable better outcomes across the health continuum.

Philips believes the industry has to make a shift from merely developing individual healthcare products to developing integrated solutions, together with customers and partners. Consumer and healthcare worlds are coming ever closer together, and our solutions span across both. We aim to create solutions that make a



#### Connected care and health informatics

Enable consumer-patient-provider connectivity, optimized care




# We want to partner with you

# To understand your challenges and create meaningful innovation

Truly holistic cardiovascular care begins with the heart but looks beyond the disease to understand what really matters for everyone connected to the patient care journey. We know you face challenges - a growing multi-morbid patient population, pressured reimbursement and limited resources. But, the opportunities for cost-effective, peoplefocused cardiovascular care have never been greater.





We understand that your needs are focused around:

- Coordinated care delivery
- Dealing with financial and quality objectives
- · Building patient and care team satisfaction
- · Easing the adoption of new techniques and processes

Our wide range of capabilities across the continuum of care and our rich history of innovation enable us to build flexible, scalable and adaptable integrated care solutions around your needs.

At Philips, we partner with you to create innovative solutions that help you deliver continuous, collaborative cardiovascular care for every patient - from prevention to diagnosis and treatment, to recovery and home care.

# Healthcare

# **Transformation** Services

How we support our customers' healthcare transformation

## Clinical and Business Performance Improvement

Improves clinical and operational process performance while reducing costs

# Information Integration

Enables qualitylriven connected care delivering seamless nformation exchange

## Healthcare Experience Solutions

Provides a superior care delivery environment while improving patient and staff experience

## **Managed Services**

and affordable access to healthcare technologies and support services via innovative business collaborations

### Hospital/System Redesign and Delivery

Better manage specific populations through the redesign of services, information and performance management, technology and workforce to optimise health outcomes and value.

### Supported by advanced data analytics

An **Experience Flow** is a visualised overview of the functional and emotional experiences of people across places and time.

# Why our approach is unique

Collaborating with our clients to enable clinical and business transformation

### Understand the context

Experience Flow lays out clinical and business processes

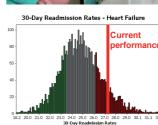
# Give stakeholders a voice

Clinicians, managers, and patients contribute input and insights



### Leverage the power of data

Dedicated tools assess performance across the continuum of care



### **Co-create the Solutions**

Clinicians and managers work to co-define solutions



### Implement and Transform

Outcomes-driven implementation models



We use experience flow methods to display and document opportunities for improvement

Soliciting broad stakeholder input captures the insights needed to effect deep, meaningful change

Analysis of multiple data sources offers fact-based underpinning for recommendations and tracking

Mutual "ownership of the recommendation" improves the implementation of improved processes

Expert program and change management resources oversee thorough and effective deployment

# The best in Image Guided Therapy



# **Interventional** Xray

Philips AlluraClarity family with ClarityIQ technology, introduces a comprehensive set of system-wide improvements that virtually ends the trade-up between X-ray dose and image quality. The result is high quality imaging for a comprehensive range of clinical procedures, achieving excellent visibility at ultra low X-ray dose levels for patients of all sizes.

#### ClarityIO

Dramatically reduces X-ray dose (typically by 73 percent in neuro, 50 percent in cardiac and 83 percent in vascular interventional procedures), while delivering equivalent image quality. The new technology pushes the boundaries of the ALARA (As Low As Reasonable Achievable) principle, so that patient and staff risks from radiation exposure are radically reduced, and longer, more complex procedures can be performed more safely. It incorporates powerful state-of-the-art image processing technology, developed by Philips Research, all working in realtime, enabled by the latest computing

technology to assure optimum image quality with noise and artefact reduction (also on moving structures and objects); image enhancement and edge sharpening, and automatic real-time patient and accidental table motion correction on live images.

#### FlexVision XL

Provides outstanding viewing flexibility, using a large, high definition LCD screen, allowing for the display of multiple images in a variety of layouts tailored for your specific procedure to give you full control over your viewing environment from table side.



### **Dose Aware family:**

DoseAware is a system that gives real-time feedback of X-ray dose reception and instant access to dose history

#### **Suite of advanced visualisation and quantification tools:**

Including HeartNavigator for simplified planning and automatic measurements; EPNavigator for intuitive 3D catheter image guidance and Dynamic Coronary Roadmap. This tool helps guide your wires and devices towards the lesion with confidence, and without the need for additional contrast injections (Dynamic Coronary Roadmap is work in progress and CE mark pending).

### FlexMove Hybrid OR:

Key features of the system include special ceiling rails that enable FlexMove to be parked in a lateral standby position and move quickly in place during hybrid surgery and endovascular procedures when needed. The system is ceiling mounted so it frees up floor space for cleaning and accommodates laminar air flows. FlexMove works around you. It provides full body coverage on both sides of the table to support open surgical and minimally invasive procedures.

# EchoNavigator • • • • • • •

# intuitively

# fuses images

SmartFusion provides greater insight and confidence in finding and treating the problem during minimally invasive procedures in the cardiac catheter laboratory. EchoNavigator automatically fuses live 3D TOE and live X-ray in real time so you can intuitively guide your device in the 3D space more quickly.

EchoNavigator provides enhanced guidance and communication during minimally invasive structural heart intervention.



# Philips Volcano

Volcano is a global leader in both FFR (fractional flow reserve) and IVUS (intravascular ultrasound) and part of Philips' industry leading solutions to decide, guide and confirm the right therapy for each patient in real-time during image-guided therapies.

iFR is a solution unique to Volcano, it has the ability to synchronize pressure measurements to a 'wave-free' period in the patient's heartbeat which means that no hyperemic agent is needed. By eliminating the need for hyperemic agents, iFR offers the benefits of reduced procedure time, cost and complexity.



In image-guided treatments of the heart and blood vessels, there is increased clinical evidence which demonstrates that the use of imaging and measurement catheters in conjunction with interventional X-ray imaging helps improve procedural outcomes.

"The completion of the Volcano acquisition is an important milestone in our strategy to become the leading systems integrator in the fast growing

image-guided minimally invasive surgery market and accelerate our growth in that market," said Frans van Houten, Chief Executive Officer of Royal Philips. "The combination of Volcano's broad portfolio of imaging and measurement catheters and Philips leading interventional imaging solutions allow us to provide our customers with an integrated solution to improve procedural outcomes at a decisive stage in the health continuum".





# **Echocardiography**

Philips' family approach to Echocardiography systems adds value by enabling you to build your portfolio optimized to your situation or needs with common user interface and shared transducers.

The EPIQ platform offers our highest level of premium performance with exceptional image resolution and detail along with extraordinary levels of information. It brings high-quality ultrasound imaging to every echocardiography setting.

nSIGHT Imaging, PureWave technology and xMATRIX technology combine to provide outstanding image quality on every patient.

**CX50 xMatrix is the only premium compact ultrasound system** featuring live 3D TOE and supporting the integration of 3D TOE with fluoroscopy.

**Unique Anatomical Intelligence** tools turn images into answers: with advanced organ modelling and proven quantification, exams are easy to perform, more reproducible and deliver new levels of clinical information.

**HeartModel brings automated 3D views,** robust reproducibility and advanced quantification to cardiac ultrasound imaging.

**Only truly single transducer solution** capable of all imaging modes at the touch of a button including 3D imaging and iRotate all housed in an ergonomic transducer.

**Clinicians have trusted Philips Live 3D TOE for millions** of exams since 2007. We have changed lives together.



# **Computed** Tomography

iCT Increases dose efficiency and optimises image quality







- Gating compatible knowledge-based iterative **reconstruction (iMR)** leads to virtually noise-free images with increased spatial and low-contrast resolution at low doses.
- Future-proof platform upgrade to Philips Spectral CT with the unique dual-layer detector.
- Rate responsive toolkit allows you to enter the CVCT world, providing you with market-leading acquisition and analysis tools specifically designed for cardiac imaging
- AirGlide Gantry with 0.27 second rotation speed fastest temporal resolution @ 34 ms
- **Powered by iPatient** the world's first truly patient-centric CT imaging desktop environment. Be assured of the best image quality irrespective of the patient condition or procedure complexity.
- **8cm detector array** for fast scan coverage image the entire heart in two beats.

# Ingenia provides digital clarity and speed.

Unique digital architecture – dStream, first ever digital broadband delivers premium image quality with digital clarity and speed. iPatient patient-centric imaging with calming In bore patient experience

An imaging platform for today and tomorrow:



More accessible More definitive

Fast & robust Quantitative Patient centric and Advanced visualisation



More precise

MR guidance

MR Software StarQuant: With a fast, single breathhold scan, StarQuant gathers information to provide you with comprehensive graphs and quantitative maps.

We have specific cardio tools for you available on our

**ScanTools CardioVascular**: Designed for high-quality

vascular imaging, and supports assessment of cardiac

morphology and functional studies of the heart and

MR Software CardiacQuant: Get access to exciting

new applications for cardiology, which can help in the

assessment of myocardial tissue characteristics and guide

Ingenia platform:

surrounding vessels.

early decisions for therapy.

# Patient Care and Monitoring Solutions

Philips AED solutions with Life Guidance act as your personal coach to guide you through a cardiac emergency with a simple, step-by-step process. Adaptive instructions and intelligent sensors keep you on track to automatically deliver the right therapy, helping give you the confidence to lead the way to save a life.

**The Philips OnSite/HS1** is the first and only defibrillator available without a prescription

**With QuickShock**, the HS1 and FRX are among fastest in class delivering shock treatment after CPR in typically 8 seconds







# **PageWriter TC70 cardiograph**


- The Philips PageWriter TC70 cardiograph is designed to meet highvolume ECG demands
- **Integrated interpretation** on up to 16 leads
- **Advanced STEMI** clinical decision support tools
- **Previous ECGs** at the bedside for immediate comparison

## **HeartStart MRx**

As the first advanced networked monitor/defibrillator, HeartStart MRx incorporates many of the same algorithms, patient connections, and configuration choices as Philips premier bedside monitors

Built to be rugged, reliable, and easy-to-use, the Philips HeartStart MRx Monitor/Defibrillator with our advanced DXL 12-Lead ECG algorithm seamlessly provides:

- · Industry-leading patient monitoring capabilities
- **Superb diagnostic** measurements
- Robust and reliable STEMI clinical decision support tools
- **Evidence-based**, proven resuscitation therapies
- · CPR guidance with the Q-CPR™ measurement and feedback tool.



## IntelliVue

### Enabling rapid clinical decision making

Providing a clear view of patient information, IntelliVue's highly configurable screens and clinical decision support tools clearly reflect clinical thought processes. IntelliVue monitors collect, combine, and cross-reference physiologic data to provide a coherent picture of patient status.

**MX800** is the first patient care solution to incorporate patient monitoring and clinical informatics. Designed to simplify access to the patient information you need to enhance diagnostic confidence throughout the hospital. The MX800 is changing outlooks in the ICU, CCU, NICU, ED, OR, and PACU.

**ST Map** – clinical solution support tool with unique sophisticated analytical methods which visualise deviations

# **Minicare I-20**

## Ready where you are

When time is critical you need decisions to be made rapidly on the spot. For high-risk cardiac patients, fast triage and rapid initiation of treatment are vital in order to improve patient outcomes and to save lives. You need accurate blood test results as fast as possible so you can decide what intervention is best. If a test has to be made in the laboratory you will have to wait before deciding, and when every second counts this is time a patient just doesn't have.

Minicare I-20 allows you to rapidly rule in or rule out NSTEMI (myocardial infarction) patients from a single droplet of blood at the patient's bedside. Having lab comparable cardiac troponin results available at the point of care in less than 10 minutes means potentially life-saving treatment can be started more quickly for some patients, while others can be safely discharged.

14 Cardiology 1:



# **Innovation** that matters

# Philips Ambient Experience

# Transforming healthcare into human care

We believe good healthcare is people-centric and there is value beyond medical and technical expertise. A professional environment must also be psychologically supportive, instilling a sense of well-being.

Ambient Experience integrates technology (dynamic lighting, projection and sound), spatial design, and workflow improvements. By adding Ambient Experience, we help hospitals create an engaging, and multi-sensorial environment. It brings comfort to an otherwise stressful time and seeks to alleviate patient anxiety, as well as creating an efficient, clutter-free workspace for your staff. Philips Ambient Experience is based on years of clinical design research. It focuses on the values and needs of patients and medical staff by addressing the total experience flow. It integrates architecture and technology innovations to create healthcare spaces that are unique and inviting.



# Clinical

# **Informatics**

Data should help you do your job, not slow you down. Our cardiovascular informatics solutions streamline workflow and optimize processes, giving you a single access point into advanced clinical applications, analytics, multi-modality images, and reports.

Armed with the right information, you can provide coordinated, continuous, and collaborative care - personalized for every patient.





# **IntelliSpace Cardiovascular**

### **Connected Cardiology begins here**

IntelliSpace Cardiovascular is our next-generation cardiovascular image and information management solution. It provides a single point of access anytime, virtually anywhere to a patient-centric repository of comprehensive cardiovascular information that helps to support clinical decision-making, streamline workflow, and reduce costs.

# **IntelliSpace Portal**

### Expanding your view of the heart and blood vessels

IntelliSpace 8.0 Cardiovascular with access to advanced clinical applications, brings multi-modality images and clinical tools together in a single workspace. Rely on a comprehensive set of multimodality applications to examine and quantify vascular lesions as well as quantitative techniques to help you characterize cardiac related pathologies in friendly and non-invasive diagnostic methods. From your customized workspace, you can seamlessly move to advanced clinical applications within the same patient or study context without having to log in, helping to save time and improve workflow.

### One step closer to treatment

Bring advanced diagnostic imaging closer to the interventional suite by integrating your Philips Allura Interventional Suite with IntelliSpace Portal 8.0. This unique interventional X-ray integration puts an end to multiple patient searches by automatically retrieving patient data on IntelliSpace Portal 8.0.

Cardiology Cardiology



# Hospital to Home

# Transforming care delivery

## elCU

### Remote, yet hand-in-hand

#### It combines:

- · Population management for critical care
- · Collaborative clinical models
- · Clinical decision support
- Reporting designed to improve clinical and financial outcomes

Patients who receive their ICU care from a hospital with an eICU program were:

- · 26% more likely to survive the ICU
- · Discharged from the ICU 20% faster
- 16% more likely to survive hospitalisation and be discharged
- Discharged from the hospital 15% faster

# eSSC

### Real-time insights for both providers and patients

- A range of programmes that help improve the patient experience, workforce efficiency and clinical outcomes through connected solutions across the care continuum that focus on patient education, motivation and self-care
- From organisational structure through definition of clinical workflows and on to performance reporting, Philips helps your team transform for sustaining success and maximum return on investment.

# Personal Health Programs

People are more engaged with their health, taking more ownership than ever before. Innovations are needed to help motivate people, prevent disease, and provide support as they navigate their health journey.


Philips personal health programs represent a new era in connected care for consumers, patients and health providers, as healthcare continues to move outside the hospital, and into our homes and daily lives. Personal health programs empower individuals to take greater control of their health, with each health program comprising connected health measurement devices, an

app-based personalized program combined with secure, cloudbased data analysis. The programs are built on the Philips HealthSuite digital platform, an open and secure, cloud-based platform that collects and analyzes health and other data from multiple devices and sources, such as a health watch, blood pressure monitor, an ear thermometer, and body analysis scale.

# Population

# Health

Philips Population Health Monitoring Service is engaged in innovation that deepens its value proposition for the HCP ecosystem and the patients they serve. Ultimately Philips will provide the HCP access to an end-to-end population management transformational program that connects the patient, family caregiver, and HCP clinical team. Providing population health solutions with actionable information is at the core of Philips Service research and development initiatives; allowing organisations to monitor many patients over a long period of time with senior accepted wearable technology. As financial risk is passed down from government agencies to healthcare providers and ultimately the patient (consumer), we will provide cost effective solutions enabling them to age in the place they call home.



We are committed to using an approach to enable HCPs to partner at whatever stage of readiness for systems integration and technological innovation. Innovative HCPs are invited to join us on the journey to support the preference of seniors to age in the comfort of their own home. We aim to meet the goals of the HCP to serve more patients, more efficiently, and more effectively.

# World leading technology





Philips believes in developing innovative solutions that address clinical challenges and deliver improved care to patients. Philips approach to innovation always puts your needs first. The combination of our own original thinking, with critical input from patients and providers, serves as the foundation to create innovations that really matter. We are delighted to say that our investment in delivering new solutions is recognised by our customers and industry assessors.

**'Best in Klas' awards** are presented by Klas, an independent research firm, which

honours the best-performing equipment providers in the world, based on evaluations from healthcare providers.

Philps is awarded "Overall performance leader in Imaging" 2 years in a row - further evidence that Philips achieves meaningful innovations that address clinical challenges and deliver improved care to patients.

Added to this, Philips has also received 'Best in Klas' awards for our Ingenia MR systems, our Philips Ingenuity CT systems, our Philips iE33 ultrasound system and our IntelliSpace portal.



# Customer Service







# Count on us as your patients count on you

#### **Customer service**

We have listened to our customers and extended our service provision to align with the way you work. Count on fast answers with service from 8am to 8pm, 7 days a week.

We work as one with your teams to keep your systems running smoothly. Our flexible services and education offerings can be adapted to your needs in order to support your internal teams. Partner with us to maximize utilization and uptime of your systems and ongoing investments.

### **Extended Support**

When an issue occurs, we know you need fast answers to your questions. At Philips we are changing the way service is delivered to you with our new seven-day Customer Service Solution.

### **Global Infrastructure & Expertise, locally delivered**

Benefit from our expertise and in-depth knowledge across the healthcare spectrum.

### Increase uptime through proactive remote support

Receive proactive monitoring so that many system issues can be identified, diagnosed, and fixed without interrupting your busy schedule

### **Parts Delivery**

Be ensured of round-the-clock technical parts expertise and next-day delivery.

20 Cardiology Cardiology

# **Cardiology** Portfolio

Philips' Cardiovascular Health: a wealth of innovation and a breadth of capabilities



















AlluraClarity

AlluraXper / clarity families

Allura Xper / Clarity in Cardiology

/ clarity in electrophysiology

Allura Xper / clarity in hybrid

EchoNavigator















CX50 XMATRIX

CX50 Purewave

Sparq

ClearVue 350, 550 & 650

ClearVue 850























HeartStart MRx

IntelliVue Patient

Xper PCC &

Cardiographs

Holter monitoring

Stress testing

IntelliSpace ECG

DXL ECG Algorithm

CT: Computed Tomography

















Ingenuity family IQon Spectral CT

quantification software

Ingenia 1.5T & 3.0T Ingenia CX 1.5T & 3.0T

Multiva 1.5T











cardiovascular





Xcelera



QStation





CVIS

Cardiology

